

### **PRODUCT DATA SHEET** LIGHTNING PROTECTION AND EARTHING SYSTEM COMPONENTS

Cu, Cu/eSn, SSt (Stainless Steel), St/tZn

#### Code: 61 03 040

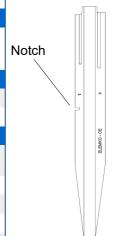
**Description: Tape - conductor fastener with safety clip** 

ed.02/2021

#### **Application**

For vertical installation of tape conductor in earthing system, installed in a trench filled with soil or concrete

with soil of concrete.	
Technical characteristics	
Material	Hot dip galvanized steel (St/tZn)
Length	400 mm
Installation instructions	
Tape's thickness	3 mm (side with indication "3") 4 mm (side with indication "4")
Spacing between fasteners	≤2000 mm
Driving length into the soil	Up to the notch
Conductor's fastening	By bending the appropriate safety clip



### Can support conductors made of **Manufacturing Quality Control**

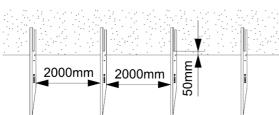
Manufacturing quality control according standard ISO 9001

#### **Country of Origin**

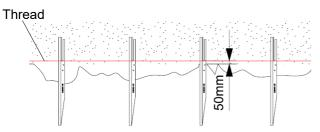
Greece

#### Unit: piece / Package: 100 pieces

## Installation details

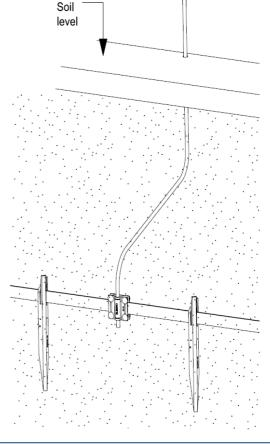


For flat surfaces drive the fasteners into the soil, up to the notch.



For uneven surfaces, with a variation up to 100 mm, install the first fastener at the higher point of the trench's bottom. Drive the first fastener into the soil, up to the notch. Use a thread in order to drive the tape receptacle of the other fasteners into the same level with the tape receptacle of the first fastener.

# **Completed installation**



We reserve the right to introduce changes in the component due to technical evolution.







